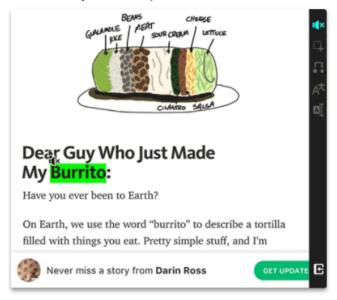
Speak

Click (1) and then click where you want to start speaking, or highlight the text you want spoken and click (1)



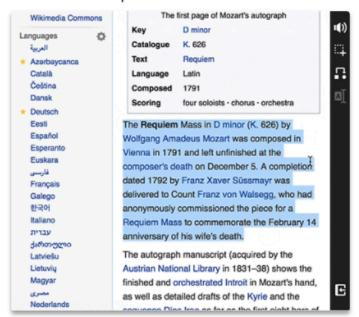
Screenshot reader

If you can't select the text, no worries, screenshot it. Click box around the text, and we'll do the rest.



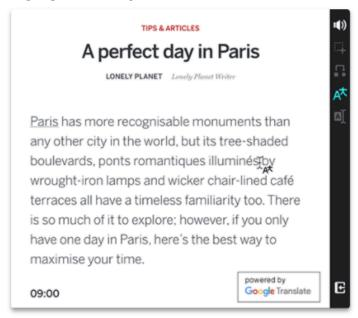
Simplify

Want to simplify difficult passages and vocabulary? Click and then click where you want to start simplifying text, or highlight the text you want simplified and click



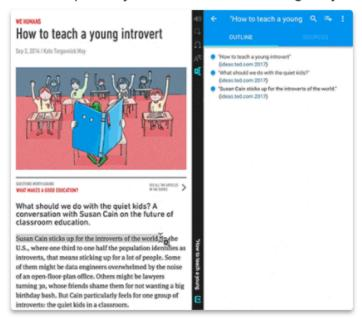
Translate

If your primary language is not English, use the "Options" to set your primary language. Then click A[†] and select the text you want translated, or highlight the text you want translated and click A[†]



Capture

Create outlines, organize information, highlight text, and cite sources. Drag and drop from your outline makes writing easy.







COLOR	
Text Color	
Word Highlight Color	
SPEAK	
Alex	~
Autospeak	On
4	()
<u> </u>	— ¥
b —	#
TEXT COMPLEXITY	
• —	•••
Show Readability in Icon	On
PRIMARY LANGUAGE - TRANSLATION	
Spanish	~
Diego	~